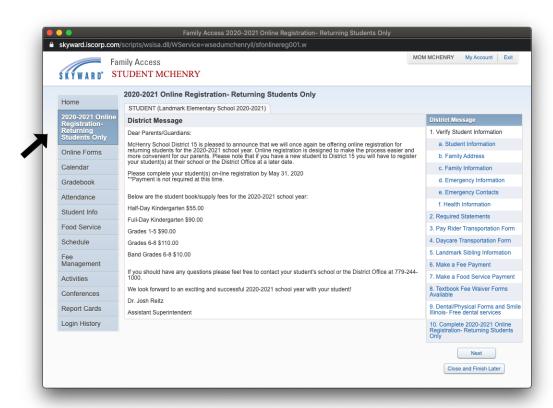
Step for Step Directions for the 2020-2021 Online Registration Process Some steps may be different depending on grade level but same process. Please fill in all required forms.

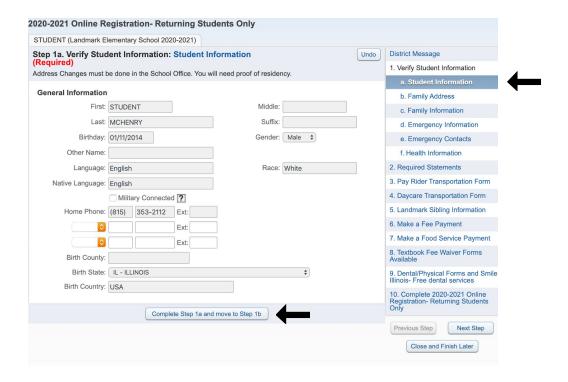
Go to Skyward.d15.org and Log into Skyward Family Access

S K Y W A R D°	
McHenry School District 15 Skyward	
Login ID: Password:	
Sign In Forgot your Login/Password?	05.15.10.00.12
Login Area: Family/Student Access	05.15.10.00.12

Click on link to open Online Registration



Start the process by clicking on the Student Information (1a) tab



Once you have completed verifying the Student information, please checkbox the Military Connection if the Student is connected to a CURRENT active duty Military parent/guardian, including National Guard or Reserve.

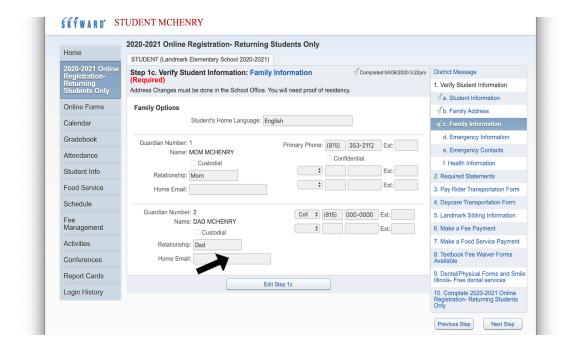
Click on bottom button Complete Step 1a and move to Step 1b

(If you can't see the bottom button - may need to adjust your screen size smaller)

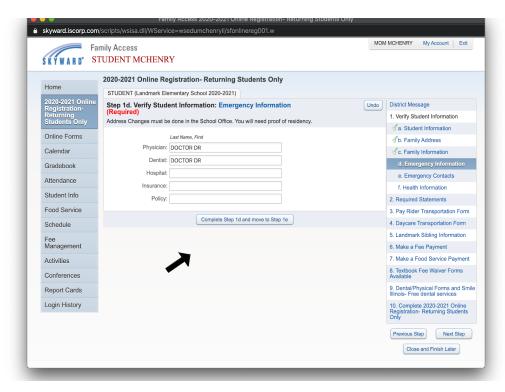
Continue verifying the information on Family Address.(1b tab) All Address changes must be made at your student's school office. Step 1b and click on complete Step 1b and move to Step 1c

020-2021 Online Re	egistration	- Returning	Students Only			
STUDENT (Landmark El	•		•			
Step 1b. Verify Stud	lent Inform	ation: Family	y Address		Undo	District Message
(Required) Address Changes must be	ne done in the	School Office V	ou will need proof of res	idency		1. Verify Student Information
Address offariges must b	oc done in the	Corloca Cilico. 1	rou will flood proof of res	identity.		√a. Student Information
Address Preview Add	ress					b. Family Address
Street Number: 101	1	Street Dir: N	Street Name:	GREEN ST		c. Family Information
SUD:	\$	#:	P.O. Box:			d. Emergency Information
Address 2:						e. Emergency Contacts
Zip Code: 6	60050	Plus 4:	City/State:	MCHENRY, IL		f. Health Information
County:]			2. Required Statements
						3. Pay Rider Transportation Form
Mailing Address						4. Daycare Transportation Form
Street Number:		Street Dir:	Street Name:			5. Landmark Sibling Information
SUD:	\$	#:	P.O. Box:			6. Make a Fee Payment
Address 2:						7. Make a Food Service Payment
Zip Code:		Plus 4:	City/State:			8. Textbook Fee Waiver Forms Available
		Complete Step 1	1b and move to Step 1c			9. Dental/Physical Forms and Smile Illinois- Free dental services
		X				10. Complete 2020-2021 Online Registration- Returning Students Only
						Previous Step Next Step
						Close and Finish Later

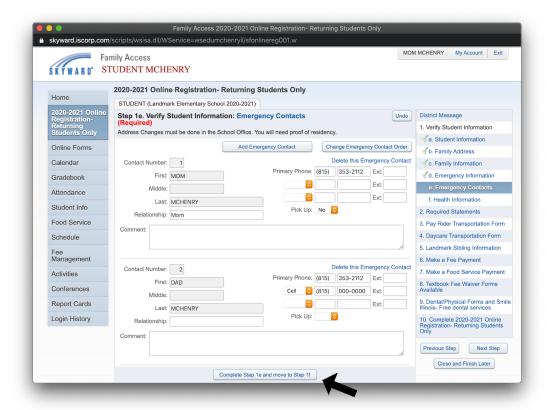
Continue to verify Family Information (1c tab) and Click on Complete Step 1c and move to Step 1d You can update your phone numbers and emails.



Verify your student's Emergency Information(1d tab) and click on Complete Step 1d and move to Step 1e



Verify Emergency Contacts. (1e tab)You can Add or Change Contact Order by clicking on the button. Once you are done, click on Complete Step 1e and move to Step 1f.



Verify all Health Information.(1f tab) You are able to type in the area if you need to add more information. Any changes that are requested by guardian will be approved before it will be permanently changed in Skyward.

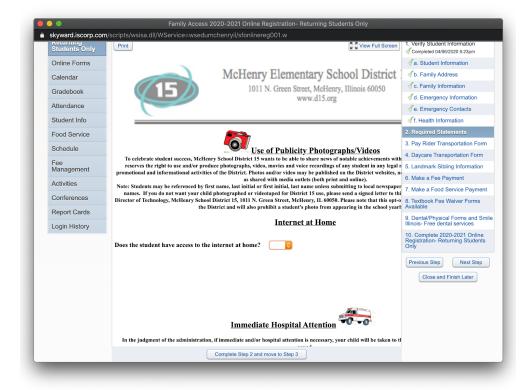
When done, click on complete Step 1f and move to Step 2.

	mily Access FUDENT MCHEN	RY	WOR	M MCHENRY My Account 8
Home		egistration- Returning Students Only		
2020-2021 Online Registration- Returning Students Only	STUDENT (Landmark E	District Message		
	(Required) Address Changes must be done in the School Office. You will need proof of residency.			Verify Student Information a. Student Information
Online Forms	Health Problems:			b. Family Address
Calendar				c. Family Information
Gradebook				d. Emergency Information
				√e. Emergency Contacts
Attendance	AllN			f. Health Information
Student Info	Allergy Notes:			2. Required Statements
Food Service				3. Pay Rider Transportation F
Schedule				4. Daycare Transportation For
Fee			6	5. Landmark Sibling Information
Management	Medication Notes:			6. Make a Fee Payment
Activities				7. Make a Food Service Paym
Conferences				Textbook Fee Waiver Form Available
Report Cards				Dental/Physical Forms and Illinois- Free dental services
Login History	Hospital Notes:			10. Complete 2020-2021 Onli Registration- Returning Stude Only
				Previous Step Next Ste Close and Finish Later

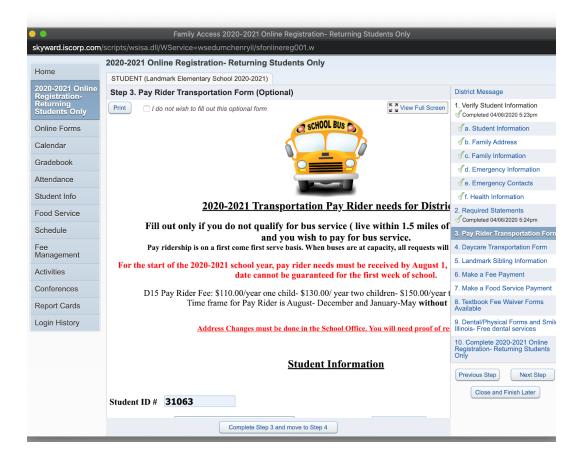
Step 2 Required Statements

Please note that the Internet is a Required field and must be filled in.

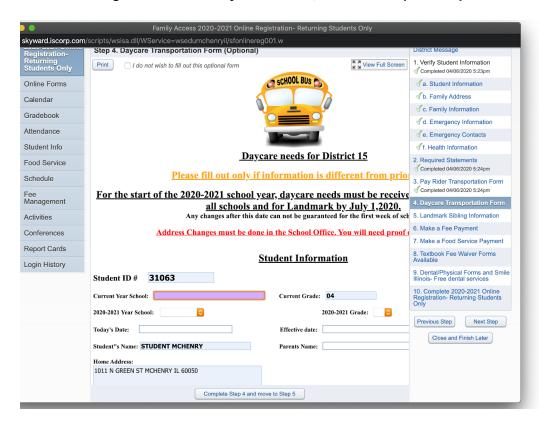
Sign at bottom and click on complete step and move to Step 3



Update <u>Payrider</u> Transportation Form, You can scroll down or you can click on View full screen to see the whole form or scroll down through the form. Once you are done, click on Complete Step and move to next Step.



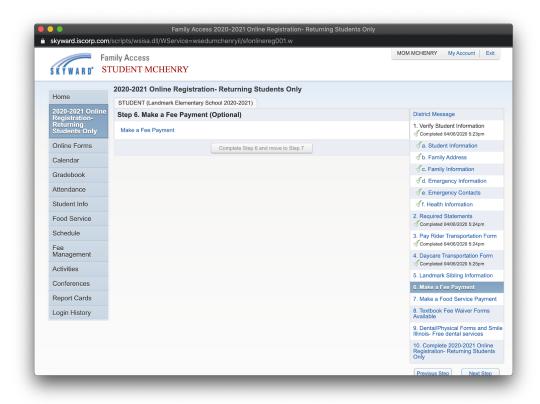
Update <u>Daycare</u> Transportation Form, You can scroll down or you can click on View full screen to see the whole form or scroll down through the form. Once you are done, click on Complete Step and move to next Step.



Make a Fee Payment Online (Optional- Payment online is optional for the registration process). You have to click on Make Feed Service Payment Link and just click back if you are not making a payment.

Then click on Complete Step and move to next Step.

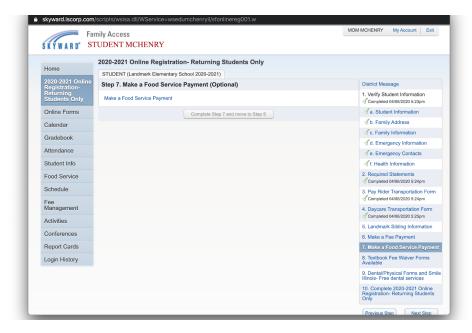
If you don't click on the link, just click on the next step on the right side to continue.



Make a Food Service Payment Online (Optional-Payment online is optional for the registration process). You have to click on Make Food Service Payment Link and just click back if you are not making a payment.

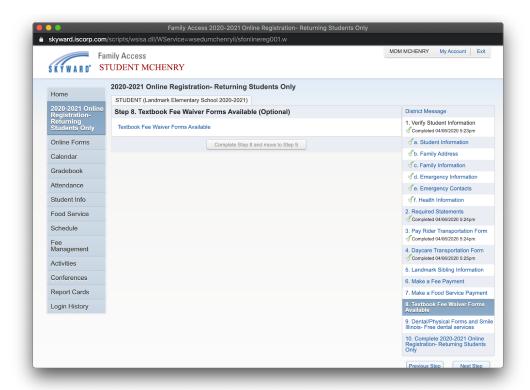
Then click on Complete Step and move to next Step.

If you don't click on the link, just click on the next step on the right side to continue.

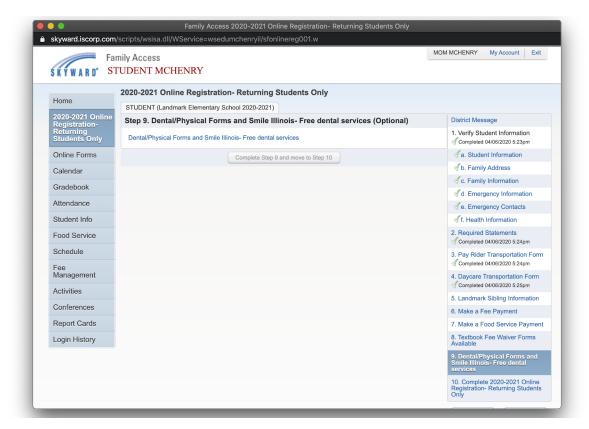


(Optional) Textbook Fee Waiver Forms Available. Click on the link to access the Fee waiver form. This must be printed and filled out, and returned to the Central Office located at 1011 N. Green St.,

McHenry, IL. 60050 Continue to next Step

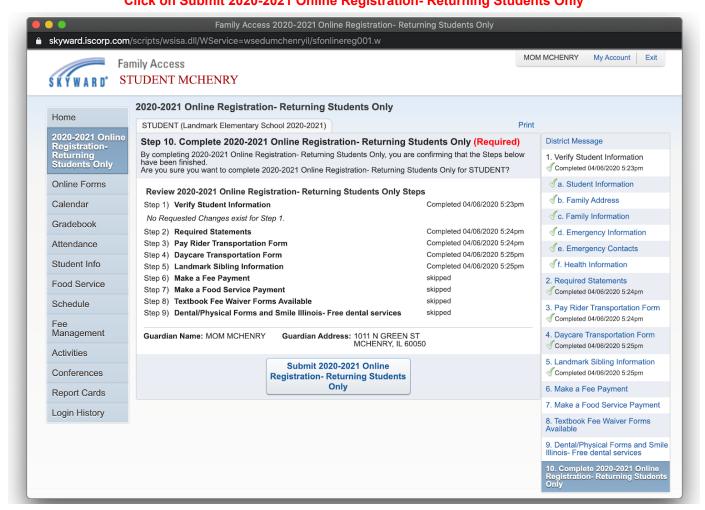


Dental and Physical Forms and Smile Illinois. (Optional) Click on the link to access the Fee waiver form. This must be printed and filled out and returned to the school where the student will be attending for 2019-2020.



Check and make sure all steps have been completed. (Note steps on the right side will have a check mark when completed) If not, click on the step on the right and click on the complete button on bottom. When all Steps have been completed, click on Complete 2020-2021 Online Registration-Returning Students Only button.

Click on Submit 2020-2021 Online Registration- Returning Students Only



After you have completed the Online Registration Process The guardian will receive an email stating you have completed registration and with any changes that were submitted.

